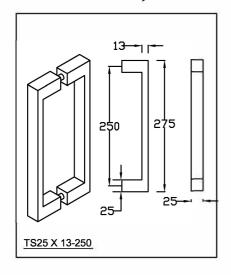
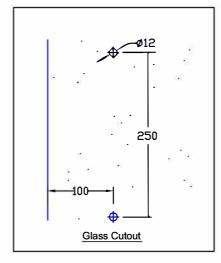


Opus Manufacturing Technical Page

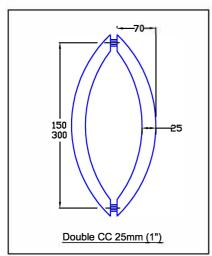
CC25-300, CC25-150, SS25-250 & TS25

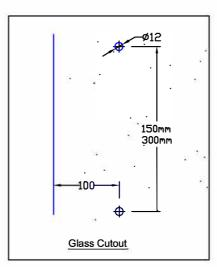




TS25 HANDLE A set consists of one TS25 handle for each side of the glass door.

Code: TS25 x 13 - 250

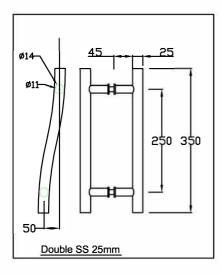


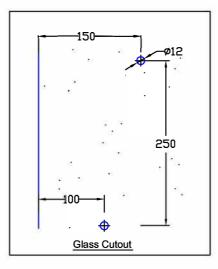


Double C Handles 25mm

A set consists of one C handle for each side of the glass door. 32mm washers available, in the same, or contrast finish.

Codes: CC25-150 CC25-300





Double S Handles 25mm

A set consists of one S handle for each side of the glass door.

Codes: SS25-350

CC25 and SS25 Handles are constructed of 25mm stainless steel tubing. Plastic gaskets and spacers are included to protect against glass-to-metal contact. Standard Finishes: Polished Stainless, Satin Stainless.