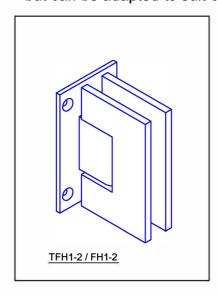
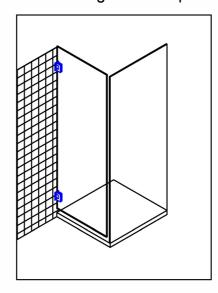


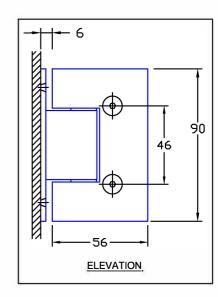
Opus Manufacturing Technical Page

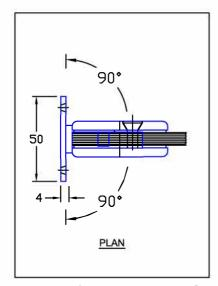
TFH1-2 / FH1-2

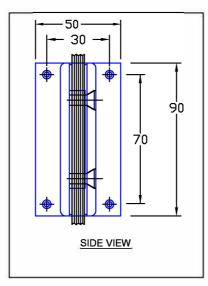
Dual action opening 90° in both directions. Standard specifications for 8mm and 10mm glass but can be adapted to suit 6mm or 12mm glass on request.

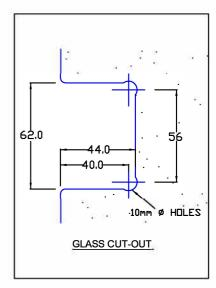












TFH1-2 / FH1-2 Wall to Glass center mounted hinge.

Please note: The T series has a square corner, square edge and the standard is square corner with a radius edge.

Standard Finishes: Chrome; Satin Chrome; Gold

Call: 1300 139 706 T: (03) 9775 1223 F: (03) 9775 1445 E: danmac1@bigpond.net.au HEAD OFFICE: 99 Frankston Gardens Drive, Carrum Downs Vic 3201 Australia